InSight2

The InSight Advanced Performance Measurement System

NSF Grant No. IRNC AMI-1450959

Jens Gregor & Angel Kodituwakku, Univ. Tennessee
Carter Bullard, QoSient
Buseung Cho, KISTI
John Gerth & Alex Keller, Stanford University











What is InSight2?

- Interactive web based platform for real-time network traffic monitoring, modeling and analysis
- Argus flow data enriched with GeoIP, bad actor, and Global Science Registry (GSR) information
- Data modeling and visualization based on free software: Python, Elasticsearch, and JavaScript
- Multi-threaded, scalable, and easily extendible

InSight2 Overview Dashboard

- Activity gauges, plots
- Country tag clouds
- Interactive geomaps
- Main player listings
- Intuitive data filtering
- Automatic data zoom



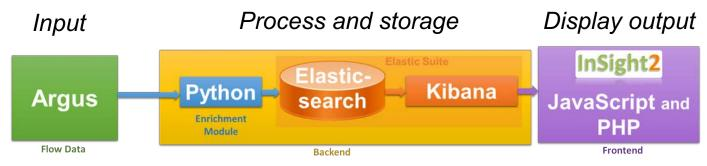
InSight2 Performance Dashboard

- Traffic ratio and PCR
- Setup time and hops
- Packet Size
- Jitter and inter-packet arrival time



Goals Completed 1/5

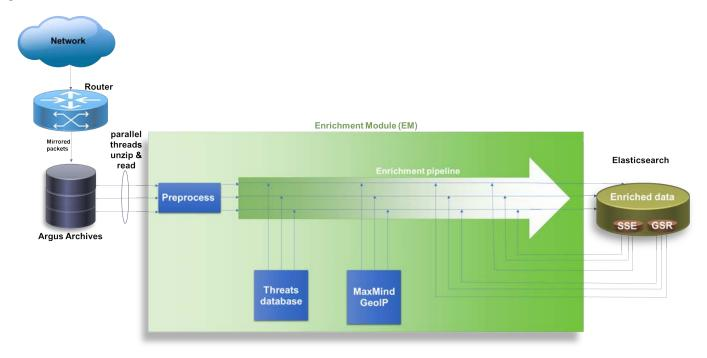
- Object oriented design and implementation
- Developed from scratch using simplified and robust software architecture



InSight2 Architecture

Goals Completed 2/5

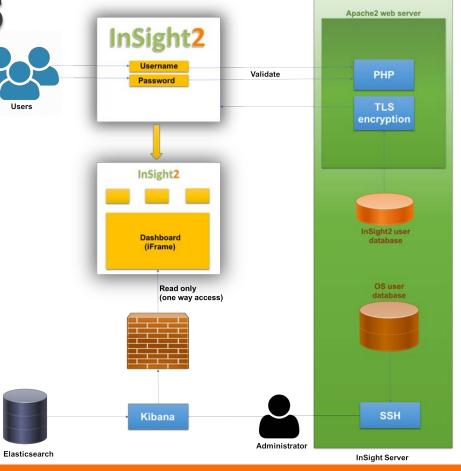
Python based multi-threaded data enrichment



Goals Completed 3/5

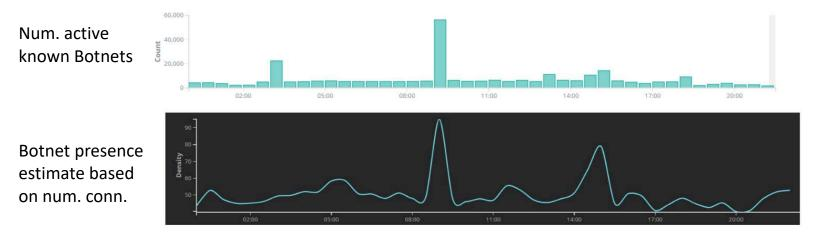
Security features:

- ✓ Authentication
- ✓ TLS encryption
- ✓ System admin and user dashboard segregation



Goals Completed 4/5

- Tensor based event detection: RED Alert
- Example: Connectivity → Botnet detection



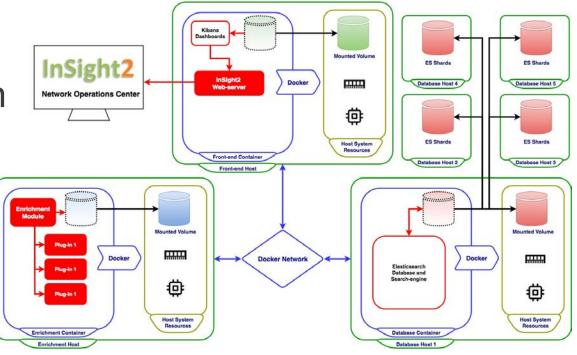
Host IPs identified by automatically filtering data. Some false pos/neg alerts.

Goals Completed 5/5

Docker based code distribution

 Third-party plugin support

 Available via GitHub soon!



Work in Progress

- Markov chain based prediction and analysis
 - Multiple simultaneous models (different data)
 - Run-time inference (user-defined data, model)
- Deep learning based data analysis
 - Example: identification of compromised host IPs
- Live-data testing at KISTI and Stanford Univ.
- Building user community (want to be part of it?)